

624L side by side fridge, white with Dual FreshCrispers, Twist & Serve ice maker, Quick Chill and Quick Freeze functions and 4.5 star energy rating.





Product Details

FEATURES

Flat door & integrated handle	Dual Crispers	Colourful UI	Quick Chill & Quick Freeze Functions
Energy saving holiday mode	Electronic touch controls	LED lighting	Egg tray
Fridge and freezer door alarm	Inverter technology	All Round Cooling	

BENEFITS

Dual storage with dual crispers

Storing vegetables and fruit has never been so easy. Our dual FreshCrispers offer a convenient storage solution for your fresh produce. They come in a great size to store fruit in one and vegetables in the other.

Not just one, but two

Double your icemaking with two twist and serve ice makers - one in the door and one on the shelf. Simply fill the tray, let if freeze and then twist into the ice caddy, so you will always have plenty of ice for those summer drinks.

User friendly interface for effortless control

Experience an intuitive fridge interface with colourful icons that enhance clarity and simplify navigation, making it easy to quickly identify and adjust settings with confidence.

Cool your groceries fast

Activate the Quick Chill function to cool your groceries fast, keeping them fresher for longer.

Chill out with Quick Freeze

Quick Freeze drops the temperature of the freezer fast, so you can keep your foods frozen, even after the big family shop.

All Round Cooling

Protects the quality of your food ensuring the most stable temperature and humidity in the whole fridge.

Inverter Technology

Our inverter technology helps your fridge hold a consistent temperature for energy efficiency.



Specifications

PRODUCT PROFILE

Domestic warranty details (yrs)	2
Refrigerator Type	side by side
Exterior door finish	White
Handle design	integrated
Fridge door opening	right
Cooling system	frost free
Freezer door opening	left
Refrigerant	R600a
Compressor	Inverter

DIMENSIONS

Total height (mm)	1780
Cabinet height (mm)	1780
Total width (mm)	911
Cabinet width (mm)	908
Total depth (mm)	746
Cabinet depth (mm)	650
Air space above cabinet (mm)	20
Food Compartment Capacity (L) - AS/NZS 4474.1 2007 (IEC 62552- 2015) *	407
Freezer Compartment Capacity (L) - AS/NZS 4474.1 2007 (IEC 62552- 2015) *	217
Total Capacity (L) - AS/NZS 4474.1 2007 (IEC 62552-2015) *	624



ENERGY

Energy Star Rating -AS/NZS 4474.1 2007 (IEC 62552- 2015) *

Energy Consumption (kWh/year) - AS/NZS 4474.1 2007 (IEC 62552-2015) * 405

4.5

REFRIGERATOR SYSTEM

Controls	electronic (with display)	
Controls location	external	
Controls type	touch	
Control functions	quick freeze function,holiday mode,quick chill,Child lock	
Door alarm	fridge and freezer	

FOOD COMPARTMENT

SHELVING

Shelf material

glass

CRISPERS

Crisper lid/shelf	glass
Crispers Runner system	rollers
Full width crisper	2

LIGHTING

Feature lighting

LED

OTHER PROPERTIES

Other Properties-FOOD COMPARTMENT

Deodoriser, Egg tray

FOOD COMPARTMENT DOOR

OTHER PROPERTIES

FREEZER COMPARTMENT

ICE FACILITY





Seals removable, mould resistant Twist ice and serve 1

SHELVING

Shelving	glass shelf	
Number of shelves	3	

BASKET/DRAWER

Full width plastic basket	2
Basket/Drawer runner system	rollers

LIGHTING

Main light	LED

FREEZER DOOR

INTERNAL

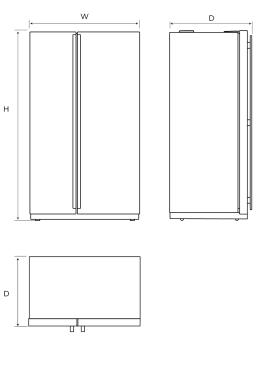
Freezer door bins - full 4 width

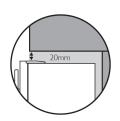


Dimensions

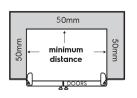
Side by Side Fridge

WSE6200SB/WB WSE6240BB

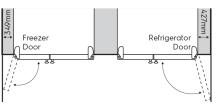




Please note: Doors are designed to sit proud of cabinetry (not flush).



When positioned in a corner area, spacing of atleast 427mm on the fridge side, 349mm on the freezer side will allow the doors to open enough to enable the removal of bins and shelves.



Make sure that cupboards or fixtures do not stick out further than the refrigerator.

Dimensions	Product Height (H)	Product Width (W)	Product Depth (D)
WSE6200SB/WB	1780	911	746
WSE6240BB	1780	911	746

IMPORTANT

These dimensions are a guide only. All measurements are in millimetres (mm). For complete installation instructions, refer to the manual provided with product.

© 2024 Electrolux Home Products Pty Ltd. WHS_DIM_SxS_WSE6200SB_WB_WSE6240BB_Nov24_@ and Westinghouse are trademarks of Westinghouse Electric Corporation.

Airspace	Side - both	Тор	Behind
WSE6200SB/WB	50	20	50
WSE6240BB	50	20	50



Terms and Conditions

IMPORTANT

This is a guide of product dimensions only. For complete installation instructions, refer to the manual provided with product.

PRODUCT INFORMATION

The descriptors and illustrations in this publication apply to the specific products and models described as at the date of issue. Under our policy of continuous productdevelopment, product specifications may change without notice. Prospective purchasers should therefore check with their retailer to ensure this publication correctly describes the products that are being offered for sale. All information supplied is to be used for general reference purposes only and is on the understanding that Electrolux Home Products PtyLtd (Australia) and Electrolux (NZ) Ltd (New Zealand) will not be liable for any loss, liability or damage of whatever kind arising as a result of reliance on such information. Colours of products illustrated are as close as printing limitations allow. Electrolux will at all times comply with its obligations pursuant to law including Trade Practices (Australian Consumer Law) Act and Regulations.

WARRANTY

This warranty only applies to Appliances purchased and used in Australia or New Zealand and used in normal domestic applications and is in addition to (and does not exclude, restrict, or modify in any way) any non-excludable statutory warranties in Australia or New Zealand. All warranties are subject to the conditions set out in the warranty card accompanying the product when purchased.

ELECTROLUX HOME PRODUCTS AUSTRALIA

telephone: 1300 363 640 fax: 1800 350 067

email: customercare@electrolux.com.au

web: www.electrolux.com.au

ELECTROLUX HOME PRODUCTS NEW ZEALAND

telephone: 09 573 2230 fax: 09 573 2221

email: customercare@electrolux.co.nz

web: www.electrolux.co.nz